

Multilingual

Learning languages: tips & tricks

Languages give access to whole new worlds! You can speak with and understand many more people, have access to much more information and see things from new perspectives. The challenge is learning them! Get some ideas on how to learn languages in an efficient and fun way!

Discipline area	Languages
Торіс	Language, Cultures
Estimated time	2h
	If you go through this unit, you will
	 know how many languages and alphabets there are in the world
	 learn some tricks to learn languages
Learning goals	learn new words

Warm-up

Let's start with a quiz! Do it together and... have fun!

1. How many spoken languages are there in the world?

- around 70
- b around 700
- 📀 around 7000

2. In 100 years, how many languages will exist according to UNESCO?

- 1500
- 6 3500

3. What are the 10 languages most spoken in the world? Put them in order.

Arabic - Bengali - Portuguese - Indonesian - Spanish - Russian - English - French - Mandarin - Hindi

4. How do you write Europe in following writing systems? Connect the words on the right column with the name of the writing system in which it is written.

Arabic	ทวีปยุโรป
Persian	Europa
Hebrew	オヨーロッパ
Thai	اپورا
Japanese	אירופה
Cyrillic	यूरोप
Greek	Европа/Європа
Latin	ابوروأ
Hindi	Ευρώπη

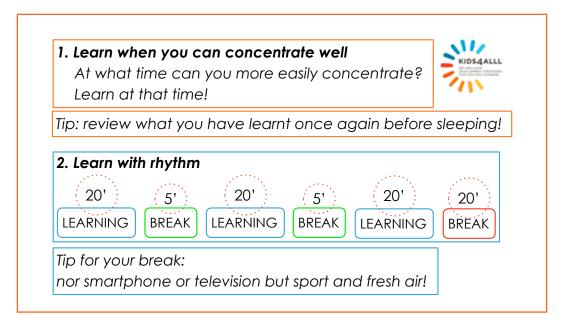
5. What other writing systems do you or other people around you know? Write down Europe in that writing system/let them write it down for you!

Learn

1

It is impossible to learn all languages but certainly possible to learn some of them! You just need to follow some tips and tricks!

Read them together and see if you already know some of them!



3. Activate all senses
Human beings remember in average:
10% of what they read
20% of what they hear
30% of what they see
50% of what they hear & see
70% of what they say themselves
90% what they feel



Tip: You might be someone who remembers more visualising things or hearing them, but the more senses you activate, the easier it will be to learn!

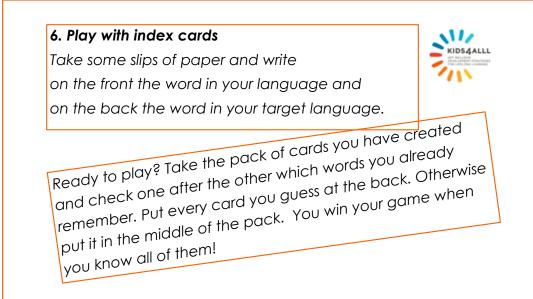
4. Use mnemonic strategies

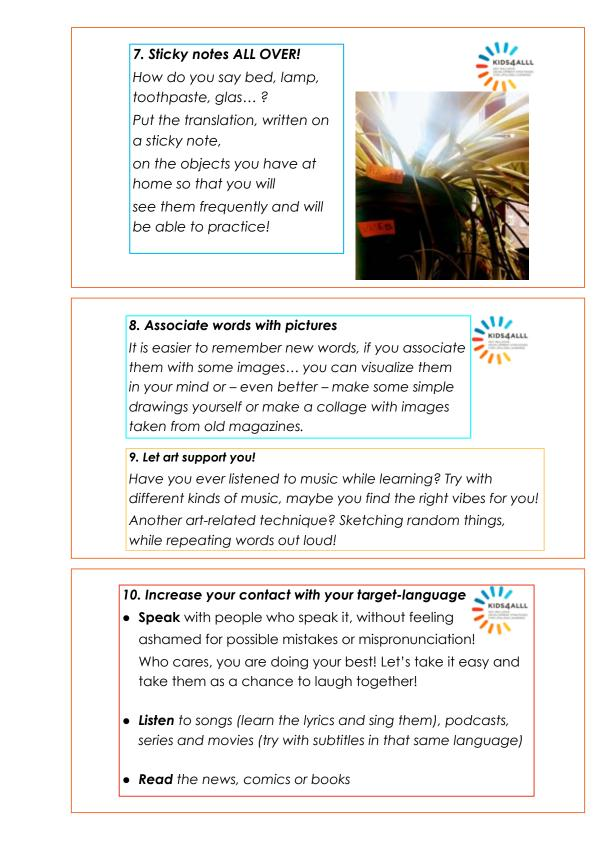
For example, help your mind to remember new words by connecting them to words which sound similar or grammatical rules putting them in a rhyme or using acronyms!



5. Talk to yourself

That might sound crazy, but it is not... indeed it is useful! While talking to yourself, you practice the words you have learned and you get used to pronouncing them. Doing so, you will also notice what words you don't know yet! So you will know what words you should learn next!





Did you know any of these tips? Which ones would you like to keep in mind and try out? Share your ideas with your buddy.

When you are done, tell each other what languages you know and which ones you want to learn or improve. **Do you want to learn the same language?**

Then think of ways you can support each other!

Do you want to learn/improve your proficiency in the language that your buddy speaks? Become a tandem! That is: you meet regularly and you speak half an hour in one language and half an hour in the other. Do you want to have some fun time together?

Decide on one language (one that none of you knows or one that one of you knows).

Now find a song in that language.

Either one of you teaches it to the other or you choose one on the Internet (typing for example "Finnish Reggae", "Vietnamese Hardcore"...) and find its lyrics.

Have great fun singing it together!

If you prefer, you can look for poems, old proverbs, tongue twisters...

Correct answers

1. C

2. B

- 3. English Mandarin Hindi Spanish French Arabic Bengali Russian Portuguese Indonesian
- 4. Arabic: ابوروا Persian: البورا Hebrew: הפוריא Thai: אונ Japanese: אים Thai: אים Japanese: אין Cyrillic: Eвропа Greek: Ευρώπη Latin: Europa Hindi: यूरोप

Create

Create a small visual dictionary in your target language(s). How? Choose one or more topics which you both are interested in, e.g. means of transportation.

Depending on what is your proficiency level on the topic, you can:

1

Draw as many pictures as words you want to translate (one with a car, one with a bike, one with a cargo bike, one with a donkey, one with an aeroplane...), placing the terms beside them.

2

Draw a detailed picture and connect its different parts to the different technical terms (e.g. bike: pedal, saddle, handlebar...)

Reflect

In order to speak in another language, you need some courage and above all selfirony!

Who cares if you don't pronounce it correctly or if the grammar is wrong! Let's be happy that you are trying hard and let's have fun laughing about the funny or absurd situations which might develop...

What do you think about this suggestion?

Discuss with your buddy and reflect on what hinders and helps your language learning process!