



Co-funded by the AMIF Programme of the European Union

# Integrating migrant children in schools through artistic expression



Module 5: Celebration Theme 5C: Recycled Orchestra

Prepared by Bath Spa University

The ArtsTogether project has been funded with support from the European Commission, AMIF (Asylum, Migration and Integration Fund) Union Actions Programme. This publication reflects the views only of the author, and the Commission cannot be held responsible for any use which may be made of the information contained therein.

## Learning Resources and Materials

## Materials:

Cardboard boxes, plastic or cardboard tubes, elastic bands, string, tape, balloons, pens, plastic boxes, wooden sticks, metal tins/bins, coloured paper, natural/garden materials, recycled packaging, scissors, saw, knife, glue, glue-gun.

## Resources:

Additional weblinks and audio clips provide exemplification and support

Printable flashcards

## All Levels Learning Activities:

- Using empty containers, find out how many different sounds you can make.
- Can you play loudly/quietly?
- Can you scrape, shake or strike the container?
- Can you put some of the sounds together to make a pattern?
- Can you adapt or modify the containers to make different sounds?
- What other everyday objects make interesting sounds?
- Explore!



# Level 1 Learning Activities: Making Rhythms

### Using junk materials, make groups of instruments:


#### Drums






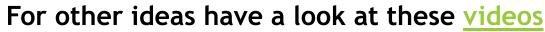


#### Shakers




Plucked











Acknowledgement: Fiona Hunt BSU

# Making music to celebrate!

We can use our bodies to make music too!

- Have a go at making some body percussion.
- How many different sounds can you make with your hands, feet and mouth?
- Use some of the rhythm patterns and some of your own to make your own body percussion piece like this?

www.youtube.com/watch?v=5AhrTeBVW4M

Make some music to celebrate a festival!



<u>www.youtube.com/wa</u> <u>tch?v=uuSuKKFzaho</u>

# Level 2 Learning Activities: Making Melodies

Making tuned pipes ('Boomwhackers'). Have a listen <u>here</u> <u>www.youtube.com/watch?v=s5PovvrthqU&feature=youtu.be</u>

Resources: plastic tubing (5cm diameter), ruler/measure, scissors, wire cutters, balloons or coloured stickers.

Cut tubes to these lengths:



Length	Colour	Pitch
130cm		Low C
120cm		D
105cm		Е
100cm		F
90cm		G
80cm		А
70cm		В
65cm		High C



Wrap the correct coloured balloon around the tube



# A Recycled Orchestra: Making Music to Celebrate

Have a look at this recycled orchestra...

www.youtube.com/watch?v=yDQ6c\_bLr2o

What other instruments could you make to play melodies?

See if you can 'find' a melody that you already know. Teach it to a friend.

Have a go at playing along to these:

www.youtube.com/watch?v=9g-u7P53dns

www.youtube.com/watch?v=Mo0hFb0b4eQ&t=105s

www.youtube.com/watch?v=fol9lcYK77E





Acknowledgements: The music of junk (CC-BY-SA-4.0) <u>https://commons.wikimedia.org/wiki/File:The\_Music\_of\_Junk.jpg</u> Instruments made from recycled metal (CC-BY-2.0) <u>https://commons.wikimedia.org/wiki/File:Instruments\_made\_from\_recycled\_metal\_(14350937984).jpg</u>

## All Levels Learning Activities: Celebration Event

- Create an event where Celebration art, music, performance and food is shared with family, friends and the community.
- Share food, music, dance and art from different families and cultures to develop understanding and awareness.
- Celebrate what you share and what makes you distinctive!

Photo credit: June Bianchi



# Further Learning Resources:

## Landfill Harmonic

http://www.landfillharmonicmovie.com/

Global Music Youtube

https://www.youtube.com/channel/UCGyABfRvJXGm-wiJqy\_lVaQ

World Music Network

https://worldmusic.net/blogs/guide-to-world-music

All Around This World

https://www.allaroundthisworld.com/listen/#.XK3H8utKjOQ

KidWorldCitizen

https://kidworldcitizen.org/category/music/